

- Fatal or serious crushing injuries can occur from tip-over furniture. Push end of lever to the base of the furniture to prevent tipping over.
- Keep hands and feet away while lowering furniture on the trolleys.
- Do not kick or force lever under the furniture.
- Floor surfaces must be clean of dirt or dust, floors can be damaged.
- When used outside, make sure to clean the wheels of the trolleys before using indoors to avoid damage to floors from dirt and debris.
- New finished wood floors must be dry before using the product.
- Do not leave furniture unattended on trolleys.
- Do not exceed weight of 240 lbs. per trolley.
- Do not use on high pile carpets.

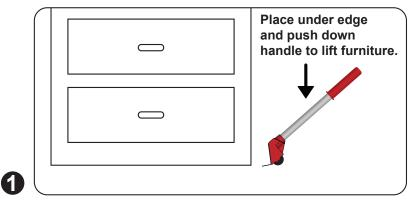
CARE INSTRUCTIONS

Wipe down trolleys with damp cloth if cleaning is needed.



TO USE ON FURNITURE WITHOUT LEGS


1. Place the lever under the corner of the furniture you want to move. Press down on the lever to slowly lift the furniture. (1)



2. Hold the trolley by the knob and place under the edge of the furniture. (2)



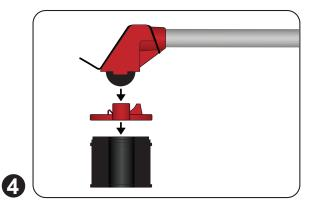
- 3. On the trolley, point the arrow in the direction you want to move the furniture.
- 4. Lower the furniture down on the trolley.
- 5. Repeat steps 1 4 for the other 3 trolleys.
- 6. To prevent tipping, push close to the base of the furniture (3)



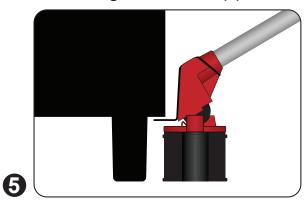
7. Remove trolleys after moving the furniture by repeating (1)

TO USE ON FURNITURE WITH LEGS

- 1. Choose numbers of risers to raise the lever for height of furniture base.
- 2. Stack the risers with cradle on top. Make sure risers snap together with cradle to have sturdy fit. (4)



3. Place lever under edge of furniture (5)



- 4. Press slowly on lever to lift (1)
- 5. Hold the trolley by the knob, insert under the leg of the furniture (2)
- 6. Point arrow of the trolley in direction you would like the furniture moved.
- 7. Lower the furniture down to the trolley.
- 8. Repeat the steps 3 7 for the other 3 trolleys.
- 9. Place close to the base of the furniture to prevent damage and tipping
- 10. Remove trolleys after moving the furniture by repeating (3 & 4)